# **Exercises for back pain**

### Introduction

These exercises can help to get you moving normally, and safely, if you have back pain. To feel the most benefit, combine any, or all, of these exercises with walking regularly at a comfortable pace.

### How many and how often

Start by doing 5 repetitions of each exercise, 3 times a day. Add an extra 1 or 2 repetitions every few days as long as you feel comfortable.

### When to stop

Stop these exercises if they make your symptoms worse, or cause new pain.

If your symptoms don't improve after 2 weeks, then please contact the surgery to ask for an appointment with the First Contact Physiotherapist.

# **Rolling your knees**

You should do this exercise while lying down.

Rolling your knees from left to right is one repetition.

### Instruction

With your knees bent and feet on the floor, slowly roll your knees to the right and hold for 2 seconds

### **Key movement**





© PhysioTools



### Return to center

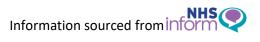
Slowly roll your knees to the left and hold for 2 seconds

Return to center



Watch a video guide here:

www.youtube.com/watch?v=-KiDNXX21fA&feature=youtu.be



# **Tilting your pelvis**

You should do this exercise while lying down.

Pressing and releasing your back is one repetition.

#### Instruction

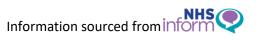
With your knees bent and feet on the floor: 1. Press your back against the floor and hold for 2 seconds

Release your back and relax

Watch a video guide here: www.youtube.com/watch?v=ntDKqFCMjHQ&feature=youtu.be







### **Good posture**

You should do this exercise while sitting down.

Holding and then relaxing this posture is one repetition.

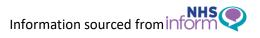
#### Instruction

With your knee bent, and feet on the floor, sit up as straight as you can, letting your shoulders drop forwards a little. Hold for as long as is comfortable and then relax

#### **Key movement**



Watch a video guide here: www.youtube.com/watch?v=9yPlAivN0KA&feature=youtu.be



### **Back bends**

You should do this exercise while standing up.

Bending backwards then returning to standing is one repetition.

#### Instruction

With your back and legs straight, and feet shoulder width apart, slowly bend backwards, supporting your back with your hands

As you increase the stretch, work into the movement to loosen off your back

Hold for as long as is comfortable and then return to standing



© PhysioTools

### Watch a video guide here:

www.youtube.com/watch?v=6ppWIDw26mo&feature=youtu.be







# Back bend from lying down

You should do this exercise while lying down.

Lifting and lowering your chest is one repetition.

#### Instruction

While lying face down with your hands at shoulder height, slowly straighten your elbows and lift your chest as far up as you can

Keep your pelvis and legs relaxed throughout this movement

Hold for as long as it comfortable and then relax

### **Key movement**





Watch a video guide here: www.youtube.com/watch?v=XVwV0LWgP28&feature=youtu.be

